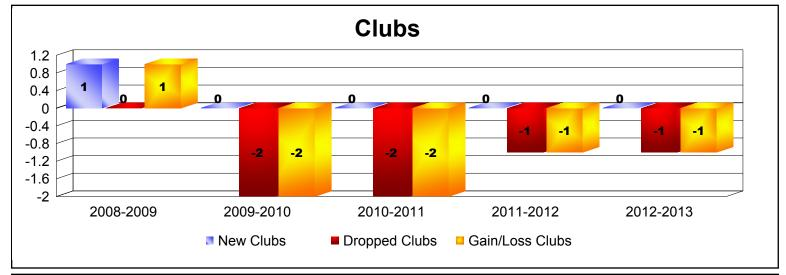
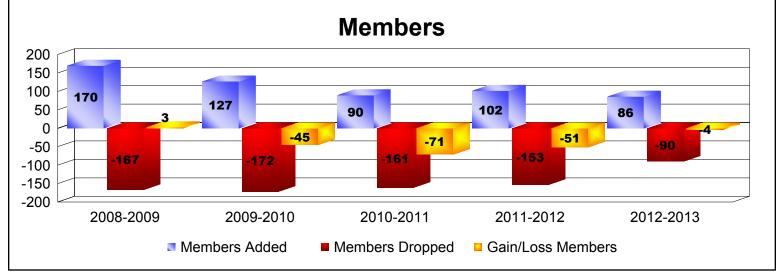
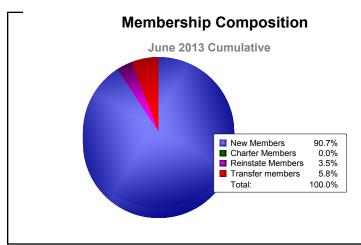
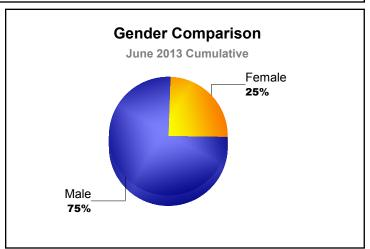
District 8 N As of June 2013 Cumulative

Year	New Clubs	Dropped Clubs	Gain/ Loss Clubs	New Members	Charter Members	Reinstate Members	Transfer Members	Total Member Added	Total Members Dropped	Gain/ Loss Members
2008-2009	1	0	1	120	42	2	6	170	-167	3
2009-2010	0	-2	-2	120	0	5	2	127	-172	-45
2010-2011	0	-2	-2	82	0	4	4	90	-161	-71
2011-2012	0	-1	-1	95	0	6	1	102	-153	-51
2012-2013	0	-1	-1	78	0	3	5	86	-90	-4
Average	0	-1	-1	99	8	4	4	115	-149	-34









MBR0065 Page 1 of 1 9/12/2013 11:21:24AM